A Accumulation EUR Hedged | Data as at 31.03.2020

## Fund objectives and investment policy

The fund aims to provide capital growth.

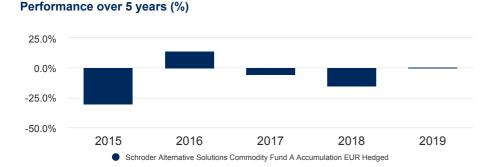
This alternative investment organisation does not comply with the limits set forth for UCITS, which might translate into an increased risk for investors. The fund will invest in commodity related instruments worldwide. The fund will have exposure to a broad range of commodities, across the energy, metals and agriculture sectors. The fund is designed to give investors exposure to commodities. The investment team aim to identify investment opportunities across these sectors, conducting in-depth research to select the best investments. The fund will predominantly gain its exposure to commodities through investment in financial derivative instruments and, to a lesser extent, shares of companies, bonds, foreign currency, money market instruments and hold cash on deposit. The fund will not acquire any physical commodities directly. Derivatives may be used to achieve the investment objective and to reduce risk or manage the fund more efficiently.

This fund may use financial derivative instruments as a part of the investment process. Derivatives carry a high degree of risk and should only be considered by sophisticated investors.

#### Share class performance

Performance (%)	1 month	3 months	6 months	YTD	1 year	3 years	5 years	10 years
Fund (bid to bid)	-11.2	-20.9	-18.8	-20.9	-23.5	-33.2	-43.4	-64.3
Fund (offer to bid)	-15.6	-24.8	-22.9	-24.8	-27.4	-36.6	-46.2	-66.0

Annualized performance (%)	3 years	5 years	10 years
Fund (bid to bid)	-12.6	-10.8	-9.8
Fund (offer to bid)	-14.1	-11.7	-10.2



# Past performance and any forecasts are not necessarily a guide to the future or likely performance.

# The value of investments and income from them can go down as well as up and is not guaranteed.

Source: Morningstar, bid to bid, net income reinvested, net of fees. The distributions are not guaranteed. Ordinarily, they will be reviewed annually. In the event of the Fund's income and realised gains being less than indicated distribution amount per unit per annum, distributions will be made from capital. Investors should be aware that the distributions may exceed the income and realised gains of the Fund at times and lead to a reduction of the amount originally invested, depending on the date of initial investment. Where 'since inception' performance figures are stated, please note that the inception date is the same as the share class launch date under 'Fund Facts'.

## Fund facts

Fund manager	James Luke ; Mark Lacey
Managed fund since	31.12.2017 ; 31.12.2017
Fund management company	Schroder Investment Management (Europe) S.A.
Domicile	Luxembourg
Fund launch date	31.10.2005
Share class launch date	31.10.2005
Fund base currency	USD
Share class currency	EUR
Fund size (Million)	USD 253.87
Unit NAV	EUR 39.6900
Dealing frequency	Daily
Distribution rate	No Distribution
Distribution frequency	No Distribution

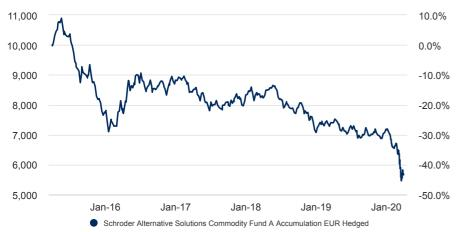
## Fees & expenses

5.00%
1.5%
1.94%
0.00%
10% of any positive performance
0.00%
USD 10,000 or their near equivalent in any other freely convertible currency.
LU0233036713
SASCMEA LX
SASCMEA LX B0MKC90

# Schroders Schroder Alternative Solutions Commodity Fund

#### A Accumulation EUR Hedged | Data as at 31.03.2020

## Return of EUR 10,000



#### Past Performance is not a guide to future performance and may not be repeated. The value of investments and the income from them may go down as well as up and investors may not get back the amounts originally invested. Exchange rate changes may cause the value of any overseas investments to rise or fall.

The chart is for illustrative purposes only and does not reflect an actual return on any investment.

Returns are calculated bid to bid (which means performance does not include the effect of any initial charges), net income reinvested, net of fees.

#### **Risk statistics & financial ratios**

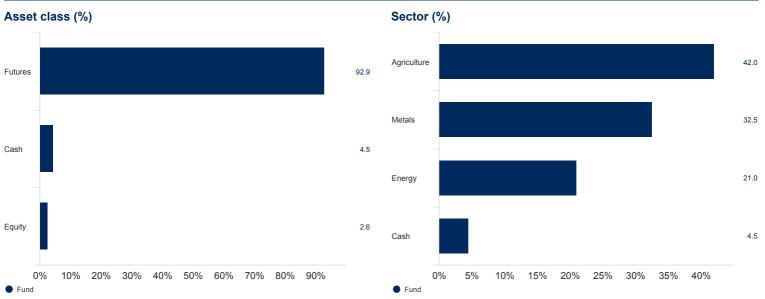
	Fund
Annual volatility (%) (3y)	11.4
Sharpe ratio (3y)	-1.1

Source: Morningstar. The above ratios are based on bid to bid price based performance data of the unhedged equivalent share class.

# Schroders Schroder Alternative Solutions Commodity Fund

A Accumulation EUR Hedged | Data as at 31.03.2020

## Asset allocation



#### Top 10 holdings (%)

	Holding name	%
1	Gold	17.5
2	Natural Gas	15.4
3	Soybeans	8.3
4	Wheat	5.3
5	Sugar	5.3
6	Soybean Meal	4.6
7	Coffee	4.6
8	Corn	4.3
9	Zinc	4.1
10	Soybean Oil	3.7

Source: Schroders. Top holdings and asset allocation are at fund level.

## **Contact information**

Schroder Investment Management (Europe) S.A. 5, rue Höhenhof Sennigerberg Luxembourg L-1736 Tel: +352 341 342 202 Fax: +352 341 342 342

Schroder Investment Management (Singapore) Ltd 138 Market Street #23-01 CapitaGreen Singapore 048946 Tel.: (65) 6534 4288 Fax: (65) 6536 6626

For your security, all telephone calls are recorded Schroders Reg No 199201080H A Accumulation EUR Hedged | Data as at 31.03.2020

## Important information

This advertisement or publication has not been reviewed by the Monetary Authority of Singapore.

Schroder Alternative Solutions (the "Company"), a Luxembourg-registered open-ended investment company, is the responsible person for the Company's sub-funds (each, a "Fund" and collectively, the "Funds") recognised under Section 287 of the Securities and Futures Act of Singapore, and has appointed Schroder Investment Management (Singapore) Ltd as its Singapore corporate representative in this regard. This document does not constitute an offer to anyone, or a solicitation by anyone, to subscribe for shares in any Fund. Nothing in this document should be construed as advice or a recommendation to buy or sell shares in any Fund. This document is published for information and general circulation only and does not have any regard to the specific investment objectives, financial situation and the particular needs of any specific person who may receive this document. Investors should seek independent advice from a financial advisor before investing in shares of any Fund. Subscriptions in shares of any Fund can only be made on the basis of its latest Product Highlights Sheet and prospectus, copies of which can be obtained from Schroder Investment Management (Singapore) Ltd. or its distributors. Investors need to read the Product Highlights Sheet and the prospectus of each Fund carefully before investing. Investors also should consider each Fund's investment objective, risks, charges and expenses carefully before investing. Investments in any Fund involves risks which are fully described in the Fund's prospectus. Past performance of each Fund or the managers, and any economic and market trends or forecast, are not necessarily indicative of the future or likely performance of the Fund or the manager. The value of shares of each Fund, and the income accruing to the shares, if any, of the Fund, may fall as well as rise and investors may not get back the full amount invested. Investors investing in a Fund denominated in a non-local currency should be aware of exchange rate risks. The views and opinions expressed in this document may change without notice. This document is issued by Schroder Investment Management (Europe) S.A., R.C.S. Luxembourg: B 37.799, 5, rue Höhenhof, L-1736 Senningerberg.

In case of discrepancy between the English and Chinese versions, the English version shall prevail.

Third party data is owned or licensed by the data provider and may not be reproduced or extracted and used for any other purpose without the data provider's consent. Third party data is provided without any warranties of any kind. The data provider and issuer of the document shall have no liability in connection with the third party data. The Prospectus and/or www.schroders.com contains additional disclaimers which apply to the third party data.