Allianz European Equity Dividend - R - EUR





Investment Objective

The fund concentrates on European stocks with the prospect of adequate dividends. The investment objective is to achieve long-term capital growth.

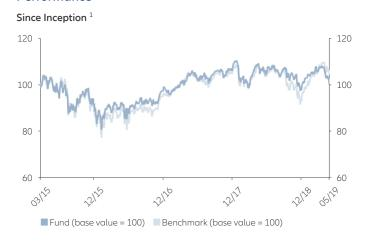
Fund Manager

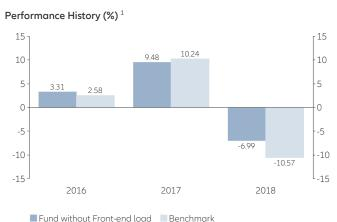




Joerg de Vries-Hippen Gregor Rudolph-(since 01/10/2016) Dengel (since 01/10/2016)

Performance





Performance History (%) 1

	YTD	1M	3M	6M	1Y ²	3Y ²	3Y p.a. ²	S. Inc. ²	S. Inc. p.a. ²
Fund	1.42	-6.50	-4.06	-2.49	-5.28	8.54	2.77	0.25	0.06
Benchmark	11.32	-4.94	0.65	5.16	-0.66	16.20	5.13	4.41	1.04

Key Information

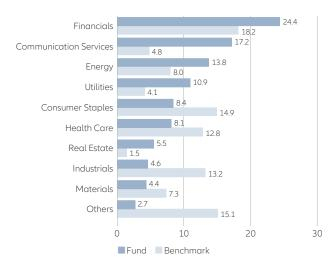
ISIN / German security no.	LU1173935187 / A14 MUE
Benchmark	MSCI Europe Total Return (Net)
Management company	Allianz Global Investors GmbH, Frankfurt
Custodian bank	State Street Bank Luxembourg S.C.A.
Launch date	25/03/2015
Net assets	2,477.70 mn. EUR
Share class volume	0.21 mn. EUR
Financial year end	30/9/
Distribution payout on 17/12/2018	3.47 EUR
Distribution frequency	annually
Registered for sale in	FR, DE, SK, GR, HR, BN, IE, LU, NL, NO, PL, SE, CH, AE, GB, AT, BE, CZ, FI

Risk/ Return Ratios

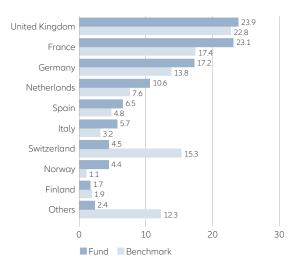
	3 Years
Alpha (%)	-2.36
Beta	0.84
Coefficient of correlation	0.90
Information ratio	-0.52
Sharpe ratio ³	0.32
Treynor ratio	3.72
Tracking error (%)	4.56
Volatility (%) ⁴	9.83
Active share (%) ⁵	80.34
Dividend yield (%) ⁶	5.96

Portfolio Structure 7

Sector Breakdown (%)



Country Breakdown (%)



Top 10 Holdings (%)

SCOR SE	4.76
MUENCHENER RUECKVER AG-REG	4.51
ROYAL DUTCH SHELL PLC-A SHS	4.41
SWISS RE AG	4.20
TOTAL SA	4.05
IMPERIAL BRANDS PLC	3.90
GLAXOSMITHKLINE PLC	3.85
SANOFI	3.81
CIA DE DISTRIBUCION INTEGRAL	3.36
BT GROUP PLC	3.30
Total	40.15

Fee Structure

All-in fee in % p.a. ⁸	currently 1.05 (max. 1.45)
TER (%) 9	1.08

Additional Fund Information

Douters Tigler	Bloomberg Ticker	ALEEDIR LX		
Reuters ficker Allianzgioi	Reuters Ticker	ALLIANZGI01		

Opportunities

- + High return potential of stocks in the long run
- + Investments specifically in the European stock market
- + Dividend stocks outperform in some phases
- + Broad diversification across numerous securities
- Possible extra returns through single security analysis and active management

Risks

- High volatility of stocks, losses possible. The volatility of fund unit prices may be strongly increased.
- Underperformance of the European stock market possible
- Dividend stocks may underperform at times
- Limited participation in the yield potential of single securities
- Success of single security analysis and active management not guaranteed

- 1) Calculated at the net asset value, excl. front-end load and redemption fees, distributions reinvested. Calculation according to method as defined by BVI, the German Fund Companies Association. Past performance is not a reliable indicator of future results. Any front-end loads and redemption fees reduce the capital employed and the performance stated.
- 2) This data is based on rolling 12-month periods as at 31/05/2019. It is presented in addition to the calendar year performance.
- 3) The Sharpe ratio states the relationship between the return generated by the fund and the investment risk. The fund's excess return versus the risk-free market rate is compared to volatility. Negative values are not meaningful.
- 4) Volatility measures the fluctuation range of the fund's performance over a specified period of time.
- 5) Measure of the proportion of fund assets that is invested differently from the benchmark.
- 6) The dividend yield corresponds to the expected dividend divided by the current price of the share, expressed as a percentage. (eDiv/share price) where: eDiv = product of the last dividend payment and the number of expected dividend payments per year (e.g. the expected dividend for a share with quarterly dividend payment corresponds to the dividend for the last quarter times four). The dividend yield depends both on the amount of the dividend and the current price of the share. Both these key variables may be subject to constant change. The dividend yield is only a snapshot based on the current amount of the dividend and the current share price; as a result, it is not suitable as an indicator of the future performance of an equity fund.
- 7) This is for guidance only and not indicative of future allocation.
- 8) The all-in fee includes the expenses previously called management, administration and distribution fees. Any payment of a trail fee by the management company to a distribution partner will be effected from the all-in fee.
- 9) TER (Total Expense Ratio): Total cost (except transaction costs) charged to the fund during the last financial year.

Disclaimer

Investing involves risk. The value of an investment and the income from it may fall as well as rise and investors might not get back the full amount invested. Allianz European Equity Dividend is a sub-fund of Allianz Global Investors Fund SICAV, an open-ended investment company with variable share capital organised under the laws of Luxembourg. The value of the units/shares which belong to the Unit/Share Classes of the Sub-Fund that are denominated in the base currency may be subject to an increased volatility. The volatility of other Unit/Share Classes may be different and possibly higher. Past performance is not a reliable indicator of future results. If the currency in which the past performance is displayed differs from the currency of the country in which the investor resides, then the investor should be aware that due to the exchange rate fluctuations the performance shown may be higher or lower if converted into the investor's local currency. This is for information only and not to be construed as a solicitation or an invitation to make an offer, to conclude a contract, or to buy or sell any securities. The products or securities described herein may not be available for sale in all jurisdictions or to certain categories of investors. This is for distribution only as permitted by applicable law and in particular not available to residents and/or nationals of the USA. The investment opportunities described herein do not take into account the specific investment objectives, financial situation, knowledge, experience or specific needs of any particular person and are not guaranteed. The views and opinions expressed herein, which are subject to change without notice, are those of the issuer companies at the time of publication. The data used is derived from various sources, and assumed to be correct and reliable, but it

has not been independently verified; its accuracy or completeness is not guaranteed and no liability is assumed for any direct or consequential losses arising from its use, unless caused by gross negligence or wilful misconduct. The conditions of any underlying offer or contract that may have been, or will be, made or concluded, shall prevail. For a free copy of the sales prospectus, incorporation documents, daily fund prices, key investor information, latest annual and semi-annual financial reports, contact the management companyAllianz Global Investors GmbH in the fund's country of domicile, Luxembourg, the Swiss funds' representative and paying agent BNP Paribas Securities Services, Paris, Zurich branch, Selnaustrasse 16, CH-8002 Zürich or the editor either electronically or by mail at the given address or www.allianzgi-regulatory.eu. Please read these documents, which are solely binding, carefully before investing. This is a marketing communication issued by Allianz Global Investors (Schweiz) AG, a 100% subsidiary of Allianz Global Investors GmbH, licensed by FINMA (www.finma.ch) for distribution and by OAKBV (Oberaufsichtskommission berufliche Vorsorge) for asset management related to occupational pensions. This communication has not been prepared in accordance with legal requirements designed to ensure the impartiality of investment (strategy) recommendations and is not subject to any prohibition on dealing before publication of such recommendations. The duplication, publication, or transmission of the contents, irrespective of the form, is not permitted; except for the case of explicit permission by Allianz Global Investors GmbH.