

# PIMCO US Short-Term High Yield Corporate Bond Index UCITS ETF

ETF CLASS INCOME AND ACCUMULATION SHARES

#### **Fund Description**

The PIMCO Short-term High Yield Corporate Bond Index UCITS ETF aims to provide a return that closely corresponds, before fees and expenses, to the total return of the ICE BofAML 0-5 Year US High Yield Constrained Index.

#### **Potential Investor Benefits**

The Fund offers the opportunity to gain exposure to different sectors of the economy. Additionally, relative to other types of fixed income, high yield bonds offer enhanced yield potential to compensate investors for additional credit risk.

#### **Potential Fund Advantage**

- The Fund employs PIMCO's smart index methodology which includes inputs from PIMCO's fundamental research process, including bottom up security selection and extensive global research.
- Transparent: ETF holdings are published daily

#### Risk and Reward profile

Credit and Default Risk: A decline in the financial health of an issuer of a fixed income security can lead to an inability or unwillingness to repay a loan or meet a contractual obligation. This could cause the value of its bonds to fall or become worthless. Funds with high exposures to non-investment grade securities have a higher exposure to this risk. Derivatives and Counterparty Risk: The use of certain derivatives could result in the fund having a greater or more volatile exposure to the underlying assets and an increased exposure to counterparty risk. This may expose the fund to larger gains or losses associated with market movements or in relation to a trade counterparty being unable to meet its obligations. Liquidity Risk: Difficult market conditions could result in certain securities becoming hard to sell at a desired time and price. Interest Rate Risk: Changes in interest rates will usually result in the values of bond and other debt instruments moving in the opposite direction (e.g. a rise in interest rates likely leads to fall in bond prices). Index Tracking Risk: Fund performance can potentially deviate from the reference index due to market conditions, transaction costs and different replication techniques such as optimization & sampling

#### **Key Facts**

	Accumulation	Income
Inception Date	30/04/2015	14/03/2012
Distribution	-	monthly
Unified Management Fee	0.55% p.a.	0.55% p.a.
Fund Type	UCI	TS
Portfolio Manager	David Forgash, T Dorsten, Ja	
Total Net Assets	1.6 (USD i	n Billions)
Fund Base Currency	US	iD .
Share Class Currency	US	D
Replication Method	Phys	sical
Domicile	Irela	and
U.K. Reporting Status	Ye	es
ISA Eligible	Ye	es .
Minimum Investment	N/	A

#### **MANAGER**

PIMCO Global Advisors (Ireland) Limited INVESTMENT ADVISOR

PIMCO Europe Ltd pimco.com

## **Exchange Information**

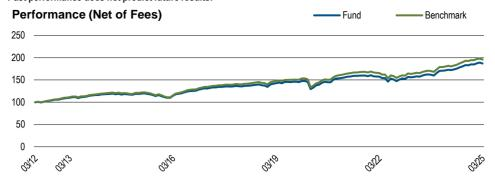
	Accumulation	Accumulation	Income	Income	Income	Income
Exchange	London Stock Exchange	SIX Swiss Exhange	Borsa Italiana	London Stock Exchange	London Stock Exchange	SIX Swiss Exhange
Bloomberg Ticker	STYC LN	STYC SW	STHY IM	SSHY LN	STHY LN	STHY SW
Trading Currency	USD	USD	EUR	GBP	USD	USD
ISIN	IE00BVZ6SQ11	IE00BVZ6SQ11	IE00B7N3YW49	IE00B7N3YW49	IE00B7N3YW49	IE00B7N3YW49
Sedol	BVZ6SQ1	BVZ6SQ1	B7N3YW4	B7N3YW4	B7N3YW4	B7N3YW4
CUSIP	G7110H289	G7110H289	G7110H164	G7110H164	G7110H164	G7110H164
Valoren	27252982	27252982	18108136	18108136	18108136	18108136
WKN	A14PHH	A14PHH	A1JU1K	A1JU1K	A1JU1K	A1JU1K

A company of **Allianz (II)** 1 of 4

#### PIMCO US SHORT-TERM HIGH YIELD CORPORATE BOND INDEX UCITS ETF

PIMCO

Past performance does not predict future results.



#### **Fund Statistics**

Effective Duration (yrs)	2.32
Benchmark Duration (yrs)	2.40
Current Yield (%)⊕	6.85
Estimated Yield to Maturity (%)⊕	8.03
Average Coupon (%)	6.52
Effective Maturity (yrs)	3.47

Chart shows performance from the first month-end, rebased to 100, for the oldest share class.

Source: PIMCO

Past performance does not predict future results.

Performance (Net of Fees)	1 Mo.	3 Mos.	6 Mos.	1 Yr.	3 Yrs.	5 Yrs.	10 Yrs.	SI
ETF, Acc (%)	-1.17	0.91	1.71	7.86	5.82	7.61	_	4.59
ETF, Inc (%)	-1.16	0.91	1.72	7.86	5.82	7.61	4.65	4.92
Benchmark (%)	-1.06	0.86	1.63	7.86	5.82	8.00	4.98	_

Past Performance is not a guarantee or reliable indicator of future results and no guarantee is being made that similar returns will be achieved in the future.

Performance (Net of Fees)	Mar'2020-Mar'2021	Mar'2021-Mar'2022	Mar'2022-Mar'2023	Mar'2023-Mar'2024	Mar'2024-Mar'2025
ETF, Acc (%)	20.57	1.00	-0.43	10.35	7.86
ETF, Inc (%)	20.58	1.00	-0.44	10.36	7.86
Benchmark (%)	22.20	1.45	-0.45	10.36	7.86

The benchmark is the ICE BofA 0-5 Year US High Yield Constrained Index All periods longer than one year are annualised. SI is the performance since inception.

Calendar Year (Net of Fees)	2015	2016	2017	2018	2019	2020	2021	2022	2023	2024	YTD
ETF, Acc (%)	_	15.06	5.60	-0.70	9.83	3.64	4.75	-5.06	11.84	8.44	0.91
ETF, Inc (%)	-4.65	15.07	5.60	-0.70	9.85	3.70	4.75	-5.05	11.84	8.43	0.91
Benchmark (%)	-4.77	16.15	6.43	0.10	9.90	3.81	6.01	-5.49	12.09	8.61	0.86

Current MIFID legislation prevents us from reporting performance data for funds with less than a 12 month track record.

Past Performance is not a guarantee or reliable indicator of future results and no guarantee is being made that similar returns will be achieved in the future. The benchmark is the ICE BofA 0-5 Year US High Yield Constrained Index

All periods longer than one year are annualised. SI is the performance since inception.

## ABOUT THE BENCHMARK

The ICE BofA 0-5 Year US High Yield Constrained Index tracks the performance of short-term U.S. dollar denominated below investment grade corporate debt issued in the U.S. domestic market with less than five years remaining term to final maturity, a fixed coupon schedule and a minimum amount outstanding of \$100 million, issued publicly. Allocations to an individual issuer will not exceed 2%. It is not possible to invest directly in an unmanaged index.

Unless otherwise stated in the prospectus or in the relevant key investor information document/ key information document, the Fund is not managed against a particular benchmark or index, and any reference to a particular benchmark or index in this factsheet is made solely for risk or performance comparison purposes.

## PIMCO US SHORT-TERM HIGH YIELD CORPORATE BOND INDEX UCITS ETF

## PIMCO

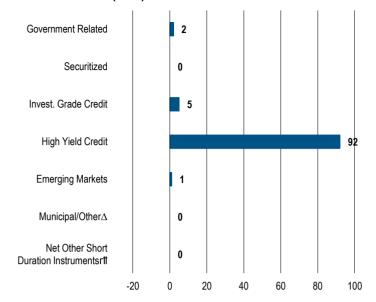
## **Top 10 Corporate Holdings\***

AMERICAN AIRLINES/AADVAN 144A	0.6
MEDLINE INDUSTRIES SEC 144A SMR	0.6
CLOUD SOFTWARE GRP HOLDG 1L SMR 144A	0.5
PRIME HEALTHCARE SERVICE SR SEC 144A	0.5
DISH NETWORK CORP 144A SR SEC	0.5
DISH DBS CORP SEC 144A	0.5
NEW FORTRESS ENERGY SEC 144A	0.5
CLOUD SOFTWARE GRP INC 144A	0.4
DIRECTV HOLDINGS/FING SEC 144A SMR	0.4
VENTURE GLOBAL LNG INC 1L 144A	0.4

\*Top 10 corporate holdings as of 03/31/2025, excluding derivatives.

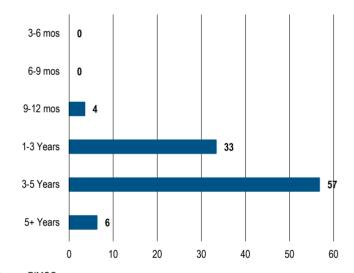
Source: PIMCO

## Sector Allocation (%MV)



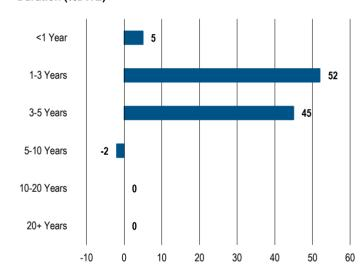
Source: PIMCO

### Maturity (%MV)



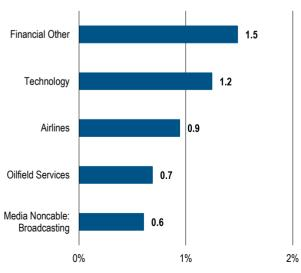
Source: PIMCO

## Duration (%DWE)



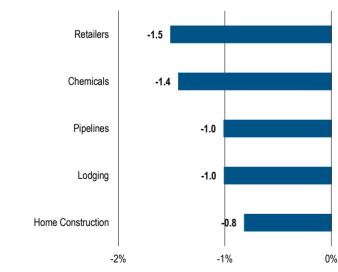
Source: PIMCO

## Top 5 overweights (%MV)



Source: PIMCO

## Top 5 underweights (%MV)



Source: PIMCO

PIMCO pimco.com

PIMCO calculates a Fund's Estimated Yield to Maturity by averaging the yield to maturity of each security held in the Fund on a market weighted basis. PIMCO sources each security's yield to maturity from PIMCO's Portfolio Analytics database. PIMCO sources the security's yield to maturity from Blomberg.

When not available in either database, PIMCO will assign a yield to maturity for that security from a PIMCO maturity source data used in such circumstances is a static metric and PIMCO makes no representation as to the accuracy of the data for the purposes of calculating the Estimated Yield to Maturity. The Estimated Yield to Maturity is provided for illustrative purposes only and should not be relied upon as a primary basis for an investment decision and should not be interpreted as a guarantee or prediction of future performance of the Fund or the likely returns of any investment. ⁴Where permitted by the investment guidelines stated in the portfolios offering documents, "other" may include exposure to, convertibles, preferred, common stock, equity-related securities, and Yankee bonds. ⁴Net Other Short Duration Instruments includes securities and other instruments (except instruments tied to emerging markets by country of risk) with an effective duration less than one year and rated investment grade or higher or, if unrated, determined by PIMCO to be of comparable quality, commingled liquidity funds, uninvested cash, interest receivables, net unsettled trades, broker money, short duration derivatives and derivatives offsets. With respect to certain categories of short duration securities, the Adviser reserves the discretion to require a minimum credit rating higher than investment grade for inclusion in this category. Derivatives Offsets includes offsets associated with investments in futures, swaps and other derivatives. Such offsets may be taken at the notional value of the derivative position. Marketing Communication This is not a contractually binding document and its issuance is not mandated under any law

PIMCO ETFs plc is an open ended umbrella investment company with variable capital and segregated liability between its sub-funds incorporated with limited liability in Ireland and authorised by the Central Bank of Ireland (the "Central Bank") as an undertaking for collective investment in transferable securities pursuant to the European Communities (Undertakings for Collective Investment in Transferable Securities) Regulations, 2011 (S.I. No. 352 of 2011), as amended ("UCITS").

Important information: Your capital is at risk. You may not get back the amount you invested. Past performance is not a guarantee or reliable indicator of future results and no guarantee is being made that similar returns will be achieved in the future. The information in this document is not intended as investment advice or as a recommendation to invest in any particular asset class, security or strategy. The information provided is for illustrative purposes only, and it should not be relied upon as investment advice or as a recommendation to buy or sell securities. Investors should seek independent professional advice prior to investing. Any investment in an ETF should be made on the basis of the relevant Prospectus and Key Investor Information Documents, including consideration of the investment objective, risks, charges and expenses. Further information on the ETFs, their Prospectus, Key Investor Information Documents and Supplements are available at www.pimco.co.uk or from your financial adviser or broker. For actively managed ETFs, further information on the use of benchmarks or indices is set out in the Prospectus and relevant Supplement. The distribution and the offering of ETFs in certain jurisdictions may be restricted by law. This information does not constitute an offer or solicitation by anyone in any jurisdiction in which such an offer is not authorised or to any person to whom it is unlawful to make such an offer or solicitation. This document is not for distribution to, or for the attention of, US or Canadian persons. UCITS ETF's units / shares purchased on the secondary market cannot usually be sold directly back to UCITS ETF. Investors must buy and sell units / shares on a secondary market with the assistance of an intermediary (e.g. a stockbroker) and may incur fees for doing so. In addition, investors may pay more than the current net asset value when buying units / shares and may receive less than the current net asset value when selling them.

Per the information available to us you fulfill the requirements to be classified as professional clients as defined by the Swiss Collective Investment Schemes Act of 23 June 2006 ("CISA"). The information provided herein does not constitute an offer of the product incorporated in Ireland, in Switzerland pursuant to the Swiss Federal Law on Financial Services ("FinSA") and its implementing ordinance. This is solely an advertisement pursuant to FinSA and its implementing ordinance for the product. Swiss representative and paying agent: BNP PARIBAS, Paris, Zurich branch, Selnaustrasse 16, 8002 Zurich, Switzerland. The prospectus, articles of association, Key Information Document(s) and annual and semi-annual financial reports of the product may be obtained free of charge from the Swiss representative.

The ETFs are domiciled in Ireland. French language copies of the Sub-Fund's Prospectus, Key Investor Information Documents, articles of incorporation, latest annual and semi-annual Report & Accounts may be obtained from www.pimco.fr. The information hereby contained referred to the Funds of PIMCO Europe Ltd, a collective investment scheme duly registered with the Spanish Securities Market Commission (CNMV) under number 1360 (www.cnmv.es), where it may be consulted the updated list of the authorised distributors of the Company in Spain (the Spanish Distributors). The Spanish Distributors must provide to each investor, prior to subscribing the shares of the Sub-Fund, a copy translated into Spanish of the simplified prospectus or KIID, when implemented, and the latest published economic report prior to subscribing shares. In addition, a copy of the report on the planned types of marketing in Spain must be provided using the form published on the CNMV website. The prospectus and the KIID (if applicable) and other legally required documents relating to the fund are available through the Spanish Distributors, in hard copy or by electronic means, and also available upon request by dialling +44 20 3640 1558, writing to Iberia@pimco.com, or consulting www.pimco.es where you may also obtain updated information on the net asset value of the relevant shares. PIMCO Europe Ltd (Company No. 2604517) is authorised and regulated by the Financial Conduct Authority (12 Endeavour Square, London E20 1JN) in the UK. The services provided by PIMCO Europe Ltd are not available to retail investors, who should not rely on this communication but contact their financial adviser.

PIMCO Europe Ltd (Company No. 2604517, 11 Baker Street, London W1U 3AH, United Kingdom) is authorised and regulated by the Financial Conduct Authority (FCA) (12 Endeavour Square, London E20 1JN) in the UK. The services provided by PIMCO Europe Ltd are not available to retail investors, who should not rely on this communication but contact their financial adviser. Since PIMCO Europe Ltd services and products are provided exclusively to professional clients, the appropriateness of such is always affirmed. PIMCO Europe GmbH (Company No. 192083, Seidlstr. 24-24a, 80335 Munich, Germany), PIMCO Europe GmbH Halian Branch (Company No. 19005179963, via Turati nn. 25/27 (angolo via Cavalierin. 4) 20121 Miliano, Italy), PIMCO Europe GmbH Hish Branch (Company No. 1903717, Iral Baker Street, London WIU 3AH, UK), PIMCO Europe GmbH Spanish Branch (N.I.F. W2765338E, Paseo de la Castellana 43, Oficina 05-111, 28046 Madrid, Spani) and PIMCO Europe GmbH French Branch (Company No. 191474521 R.C.s. Paris, 50-52 Boulevard Haussmann, 75009 Paris, France) are authorised and regulated by the German Federal Financial Supervisory Authority (BaFin) (Marie- Curie-Str. 24-28, 60439 Frankfurt am Main) in Germany in accordance with Section 15 of the German Securities Institutions Act (WplG). The Italian Branch. UK Branch. UK Branch. Oscipational Pranch Branch and French Branch and French Branch and French Branch and Pranch Branch and French Branch and French Branch and French Branch and Pranch B