

FACTSHEET

Marketing
Communication
30/04/2025

EQUITY

Key Information (Source: Amundi)

Net Asset Value (NAV): 113.47 (EUR) NAV and AUM as of: 30/04/2025 Assets Under Management (AUM): 193.79 (million EUR)

ISIN code: LU2082998837
Replication type: Synthetical

Benchmark


100% STOXX EUROPE 600 TECHNOLOGY

(CAPPED)

Objective and Investment Policy

The objective of this Sub-Fund is to track the performance of STOXX Europe 600 Technology Index (the "Index"), and to minimize the tracking error between the net asset value of the Sub-Fund and the performance of the Index. The anticipated level of the tracking error, under normal market conditions is indicated in the prospectus of the Sub-Fund.

Risk Indicator (Source: Fund Admin)



Lower Ris

Higher Risk

The risk indicator assumes you keep the product for 5 years.

The summary risk indicator is a guide to the level of risk of this product compared to other products. It shows how likely it is that the product will lose money because of movement in the markets or because we are not able to pay you.

Returns (Source: Fund Admin) - Past performance does not predict future returns

Performances from 03/09/2020 to 30/04/2025 (Source: Fund Admin)



Risk indicators (Source: Fund Admin) 1 year 3 years Inception to date *

 Portfolio volatility
 24.56%
 25.35%
 24.83%

 Benchmark volatility
 24.56%
 25.34%
 24.83%

 Ex-post Tracking Error
 0.03%
 0.04%
 0.04%

 Sharpe ratio
 -0.44
 0.21
 0.24

* Volatility is a statistical indicator that measures an asset's variations around its average value. For example, market variations of +/- 1.5% per day correspond to a volatility of 25% per year. The higher the volatility, the higher the risk. The Tracking Error indicator measures the performance's difference between the fund and the benchmark

Cumulative returns* (Source: Fund Admin)

	YTD	1 month	3 months	1 year	3 years	5 years	Since
Since	31/12/2024	31/03/2025	31/01/2025	30/04/2024	29/04/2022	-	03/09/2020
Portfolio	-4.12%	-1.10%	-10.19%	-4.62%	26.94%	_	37.25%
Benchmark	-4.01%	-1.07%	-10.11%	-4.32%	27.93%	-	38.88%
Spread	-0.12%	-0.03%	-0.08%	-0.30%	-0.98%	-	-1.63%

Calendar year performance* (Source: Fund Admin)

	2024	2023	2022	2021	2020
Portfolio	7.20%	32.57%	-	-	-
Benchmark	7.51%	32.89%	-	-	-
Spread	-0.31%	-0.32%	-	-	-

^{*} Source: Amundi. The above cover complete periods of 12 months for each calendar year. Past performance is no predictor of current and future results and does not guarantee future yield. Any losses or gains do not take into consideration any costs, commissions and fees incurred by the investor in the issue and buyout of the shares (e.g. taxes, brokerage fees or other commissions deducted by the financial intermediary). If performance is calculated in a currency other than the euro, any losses or gains generated can thereby be affected by exchange rate fluctuations (both upward and downward). The discrepancy accounts for the performance difference between the portfolio and the index.





[«] Technical net asset values may be calculated and published for any calendar day (excluding Saturdays and Sundays) that is neither a business day nor a transaction day. These technical net asset values are merely indicative and will not be the basis for purchasing, switching, redeeming and/or transferring shares."





Meet the Team



Sébastien FoyResponsable de l'équipe de gestion - Indiciel



Hamid Drali
Portfolio Manager



Sebastien Venail
Co-Portfolio Manager

Index Data (Source : Amundi)

Description of the Index

The index is a market cap weighted index designed to represent the performance of securities from the STOXX Europe 600 Index (the "Initial Universe") that belong to the technology industry as defined by the Industry Classification Benchmark ("ICB"). The Initial Universe provides exposure to the performance of the 600 most liquid large, mid and small caps stocks covering developed markets in Europe.

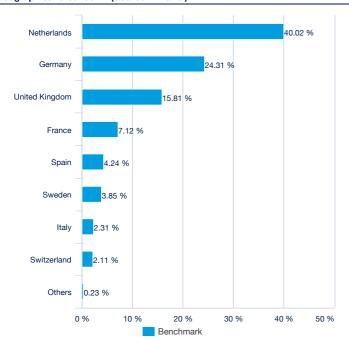
Information (Source: Amundi)

Asset class : Equity Exposure : Europe

Benchmark index currency : EUR

Holdings: 30

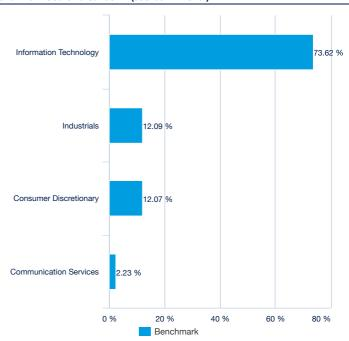
Geographical breakdown (Source: Amundi)



Top 10 benchmark holdings (source : Amundi)

	% of assets (Index)
ASML HOLDING NV	28.37%
SAP SE / XETRA	16.74%
RELX PLC	12.09%
PROSUS NV	7.35%
INFINEON TECHNOLOGIES AG	5.23%
AMADEUS IT GROUP SA	4.24%
CAPGEMINI SE	3.23%
DASSAULT SYSTEMES SE	3.21%
ASM INTERNATIONAL NV	2.73%
HEXAGON AB-B SHS	2.43%
Total	85.61%

Benchmark Sector breakdown (source: Amundi)







EQUITY

Principal characteristics (Source: Amundi)

Fund structure	SICAV under Luxembourg law
UCITS compliant	UCITS
Management Company	Amundi Luxembourg SA
Administrator	SOCIETE GENERALE LUXEMBOURG
Custodian	SOCIETE GENERALE LUXEMBOURG
Independent auditor	PRICEWATERHOUSECOOPERS LUXEMBOURG
Share-class inception date	21/03/2024
Date of the first NAV	03/09/2020
Share-class reference currency	EUR
Classification	-
Type of shares	Distribution
ISIN code	LU2082998837
Minimum investment to the secondary market	1 Share(s)
Frequency of NAV calculation	Daily
Management fees and other administrative or operating costs	0.30%
Minimum recommended investment period	5 years
Fiscal year end	September
Primary Market Maker	SOCIETE GENERALE / LANG & SCHWARZ

Listing data (source : Amundi)

Place	Hours	CCY	Mnemo	Bloomberg Ticker	Bloomberg iNAV	Reuters RIC	Reuters iNAV
Deutsche Börse	-	EUR	CSTA	CSTA GY	CSTAEURINAV=SOLA	CSTA.DE	CSTAEUIV

Contact

FTF	Sales	contact
	Jaics	Contact

France & Luxembourg +33 (0)1 76 32 65 76 Germany & Austria +49 (0) 800 111 1928 Italy +39 02 0065 2965 Switzerland (German) +41 44 588 99 36 Switzerland (French) +41 22 316 01 51 United Kingdom +44 (0) 20 7 074 9598 UNITED KINGDOM (Instit) +44 (0) 800 260 5644 +31 20 794 04 79 Netherlands +46 8 5348 2271 Nordic countries Hong Kong +65 64 39 93 50 +34 914 36 72 45 Spain

ETF Capital Markets contact

Téléphone +33 (0)1 76 32 19 93
Bloomberg IB Chat Capital Markets Amundi ETF
Capital Markets Amundi HK ETF

ETF Market Makers contact

BNP Paribas +33 (0)1 40 14 60 01 Kepler Cheuvreux +33 (0)1 53 65 35 25

Amundi contact

Amundi ETF 90 bd Pasteur CS 21564

75 730 Paris Cedex 15 - France **Hotline :** +33 (0)1 76 32 47 74 info-etf@amundi.com







Index Providers

STOXX and its licensors") have no relationship to the Amundi Asset Management, other than the licensing of the Index and the related trademarks for use in connection with the Subfund. STOXX and its Licensors do not: Sponsor, endorse, sell or promote the Subfund. Recommend that any person invest in the Subfund or any other securities. Have any responsibility for or make any decisions about the timing, amount or pricing of Subfund. Have any responsibility or liability for the administration, management or marketing of the Subfund consider the needs of the Subfund or the owners of the Subfund in determining, composing or calculating the Index or have any obligation to do so. STOXX and its Licensors will not have any liability in connection with the Subfund. Specifically, STOXX and its Licensors do not make any warranty, express or implied and disclaim any and all warranty about: The results to be obtained by the Subfund, the owner of the Subfund or any other person in connection with the use of the Index and the data included in the Index; The accuracy or completeness of the Index and its data; The merchantability and the fitness for a particular purpose or use of the Index and its data; STOXX and its Licensors will have no liability for any errors, omissions or interruptions in the Index or its Licensors will average of the Subfund or any other third parties.

Important information

This document is provided for information purposes only and does not constitute a recommendation, a solicitation, an offer, advice or an invitation to purchase or sell any units or shares of the fund (FCP), collective employee fund (FCPE), SICAV, SICAV sub-fund or SICAV investing primarily in real estate (SPPICAV) (collectively, "the Funds") described herein and should in no case be interpreted as such. This document is not a contract or commitment of any form. Information contained in this document may be altered without notice. The management company accepts no liability whatsoever, whether direct or indirect, that may arise from the use of information contained in this document. The management company can in no way be held responsible for any decision or investment made on the basis of information contained in this document. The information contained in this document is disclosed to you on a confidential basis and shall not be copied, reproduced, modified, translated or distributed without the prior written approval of the management company, to any third person or entity in any country or jurisdiction which would subject the management company or any of the funds, to any registration requirements within these jurisdictions or where it might be considered as unlawful. Not all of the funds are systematically registered in all jurisdictions of all investors. Investment involves risk. The past performances shown in this document, and simulations based on these, do not guarantee future results, nor are they reliable indicators of future performance. The value of an investment in units or shares of the funds may fluctuate according to market conditions and cause the value of an investment to go up or down. As a result, fund investors may lose all or part of the capital originally invested. All potential investors in the funds are advised to ascertain whether such an investment is compatible with the laws to which they are subject and the tax implications of such an investment prior to investing, and to familiaris

This document is designed exclusively for institutional, professional, qualified or sophisticated investors and distributors. It is not meant for the general public or private clients of any jurisdiction or those qualified as "US Persons'. Approved investors in regard to the European Union are those which are defined as "Professional" investors in Directive 2004/39/EC of 21 April 2004 "MiFID" or, as the case may be, as defined under each local legislation and, insofar as the offer in Switzerland is concerned, "qualified investors" as set forth in the federal Law on Collective Investments (LPCC), the Ordinance on collective investments of 22 November 2006 (OPCC) and the FINMA 08/8 Circular regarding the legislation on collective investments of 20 November 2008. This document shall not, under any circumstance, be sent within the European Union to non "Professional" investors as defined by the MFI or under each local legislation, or in Switzerland to those investors which are not defined as "qualified investors" in the applicable law and regulations.

