

FACTSHEET

Marketing
Communication
30/11/2024

EQUITY

Key Information (Source: Amundi)

Net Asset Value (NAV): 34.23 (EUR) NAV and AUM as of: 29/11/2024 Assets Under Management (AUM): 255.65 (million EUR)

ISIN code : FR0010592014
Replication type : Synthetical


Benchmark: 100% CAC 40 LEVERAGE French tax wrapper: PEA eligible Date of the first NAV: 22/05/2008 First NAV: 19.42 (EUR)

Objective and Investment Policy

The Lyxor CAC 40 Daily (2x) Leveraged UCITS ETF - Acc is a UCITS compliant exchange traded fund that aims to track the benchmark index CAC 40 Leveraged GR Index.

Amundi ETFs are efficient investment vehicles listed on exchange that offer transparent, liquid and low-cost exposure to the underlying benchmarkindex.

Risk & Reward Profile (SRRI) (Source: Fund Admin)

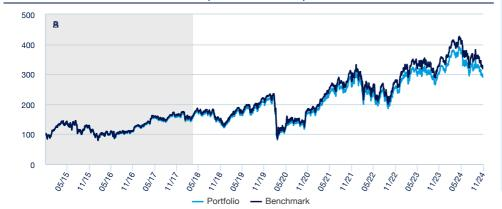


Lower risk, potentially lower rewards

The SRRI represents the risk and return profile as presented in the Key Investor Information Document (KIID). The lowest category does not imply that there is no risk. The SRRI is not guaranteed and may change over time.

Returns (Source: Fund Admin) - Past performance does not predict future returns

Performances from 01/12/2014 to 29/11/2024 (Source: Fund Admin)



A: Until 19/04/2018, the Fund performances indicated correspond to the performances of FCP - Lyxor CAC 40 Daily (2x) Leveraged UCITS ETF (the absorbed Fund). It was absorbed by the Fund on 19/04/2018.

B : Jusqu'au 19/04/2018, les performances du Fonds indiquées correspondent à celles du FCP - Lyxor CAC 40 Daily (2x) Leveraged UCITS ETF - Acc (le Fonds absorbé). Ce dernier a été absorbé par le Fonds le 19/04/2018

Cumulative returns* (Source: Fund Admin)

		1 year	3 years	5 years	10 years
31/10/2024	30/08/2024	30/11/2023	30/11/2021	29/11/2019	28/11/2014
-3.59%	-11.40%	-2.59%	15.64%	43.02%	195.92%
-3.48%	-11.11%	-1.54%	18.55%	49.18%	224.82%
-0.10%	-0.29%	-1.05%	-2.90%	-6.16%	-28.91%
	-3.59% -3.48%	-3.59% -11.40% -3.48% -11.11%	-3.59% -11.40% -2.59% -3.48% -11.11% -1.54%	-3.59% -11.40% -2.59% 15.64% -3.48% -11.11% -1.54% 18.55%	-3.59% -11.40% -2.59% 15.64% 43.02% -3.48% -11.11% -1.54% 18.55% 49.18%

Calendar year performance* (Source: Fund Admin)

	2023	2022	2021	2020	2019	2018	2017	2016	2015	2014
Portfolio	36.09%	-17.98%	70.08%	-19.79%	65.80%	-17.74%	24.53%	11.99%	17.81%	1.37%
Benchmark	36.78%	-17.25%	71.27%	-18.99%	67.38%	-16.83%	25.87%	13.22%	18.84%	2.25%
Spread	-0.69%	-0.73%	-1.19%	-0.80%	-1.58%	-0.91%	-1.34%	-1.23%	-1.04%	-0.88%

^{*} Source: Amundi. The above cover complete periods of 12 months for each calendar year. Past performance is no predictor of current and future results and does not guarantee future yield. Any losses or gains do not take into consideration any costs, commissions and fees incurred by the investor in the issue and buyout of the shares (e.g. taxes, brokerage fees or other commissions deducted by the financial intermediary). If performance is calculated in a currency other than the euro, any losses or gains generated can thereby be affected by exchange rate fluctuations (both upward and downward). The discrepancy accounts for the performance difference between the portfolion and the index



	1 year	3 years	Inception to date *
Portfolio volatility	27.58%	33.27%	42.07%
Benchmark volatility	27.57%	33.23%	42.47%
Ex-post Tracking Error	0.06%	0.06%	1.51%
Sharpe ratio	-0.27	0.07	0.10

* Volatility is a statistical indicator that measures an asset's variations around its average value. For example, market variations of +/- 1.5% per day correspond to a volatility of 25% per year.

The Tracking Error indicator measures the performance's difference between the fund and the benchmark







Index Data (Source : Amundi)

Description of the Index

The index tracks the performance of a strategy which provides double exposure to the CAC 40 Gross Return Index (the underlying index) with the support of short-term financing. In a rising market, the index offers a positive return which is equal to the double of the performance of the underlying index. In a falling market, the reverse is true. More information on www.euronext.com.

Information (Source: Amundi)

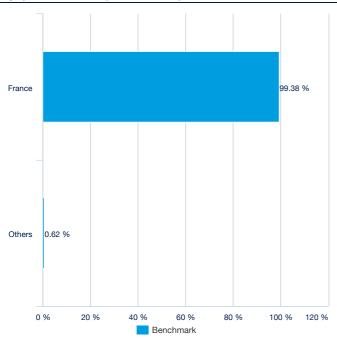
Asset class : Equity Exposure : France

Holdings: 40

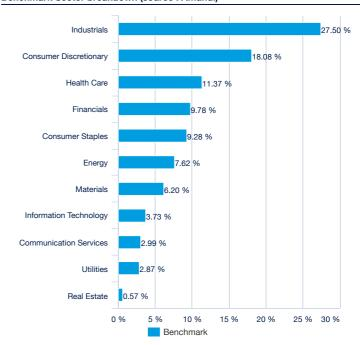
Top 10 benchmark holdings (source : Amundi)

	% of assets (Index)
LVMH MOET HENNESSY LOUIS VUI	9.05%
SCHNEIDER ELECT SE	8.51%
TOTALENERGIES SE PARIS	7.62%
SANOFI - PARIS	6.49%
AIR LIQUIDE SA	5.58%
AIRBUS SE	5.32%
SAFRAN SA	4.91%
L OREAL (PARIS)	4.89%
ESSILORLUXOTTICA	4.52%
HERMES INTERNATIONAL	3.99%
Total	60.88%

Geographical breakdown (Source: Amundi)



Benchmark Sector breakdown (source : Amundi)









Principal characteristics (Source: Amundi)

Fund structure	SICAV under French law
UCITS compliant	UCITS
Management Company	Amundi Asset Management
Administrator	SOCIETE GENERALE
Custodian	SGSS - Paris
Independent auditor	Deloitte & Associés
Share-class inception date	23/05/2008
Date of the first NAV	22/05/2008
Share-class reference currency	EUR
Classification	Euro zone equities
Type of shares	Accumulation
ISIN code	FR0010592014
Minimum investment to the secondary market	1 Share(s)
Frequency of NAV calculation	Daily
Management fees and other administrative or operating costs	0.40%
Minimum recommended investment period	1 day
Fiscal year end	October
Primary Market Maker	SOCIETE GENERALE

Listing data (source : Amundi)

Place	Hours	CCY	Mnemo	Bloomberg Ticker	Bloomberg iNAV	Reuters RIC	Reuters iNAV
Nyse Euronext Paris	9:00 - 17:30	EUR	LVC	LVC FP	LVCIV	LVC.PA	LVCIV

Contact

ETF Sales contact		Amundi contact					
France & Luxembourg Germany & Austria Italy Switzerland (German) Switzerland (French) United Kingdom UNITED KINGDOM (Instit) Netherlands	+33 (0)1 76 32 65 76 +49 (0) 800 111 1928 +39 02 0065 2965 +41 44 588 99 36 +41 22 316 01 51 +44 (0) 20 7 074 9598 +44 (0) 800 260 5644 +31 20 794 04 79	Amundi ETF 90 bd Pasteur CS 21564 75 730 Paris Cedex 15 - France Hotline: +33 (0)1 76 32 47 74 info-etf@amundi.com	90 bd Pasteur CS 21564 75 730 Paris Cedex 15 - France Hotline: +33 (0)1 76 32 47 74 info-etf@amundi.com				
Nordic countries +46 8 5348 2271 Hong Kong +65 64 39 93 50 Spain +34 914 36 72 45 ETF Market Makers contact		Téléphone Bloomberg IB Chat	+33 (0)1 76 32 19 93 Capital Markets Amundi ETF Capital Markets Amundi HK ETF				
BNP Paribas	+33 (0)1 40 14 60 01						

+33 (0)1 53 65 35 25



Kepler Cheuvreux





Index Providers

"CAC 40®" and "CAC®" are trademarks of Euronext Paris S.A., a subsidiary of Euronext N.V.Euronext Paris S.A. holds all property rights in relation to the Index. Euronext Paris S.A., or any directly or indirectly held subsidiary, do not guarantee, approve or are concerned in any manner whatsoever by the issue and offer of the product. Euronext Paris S.A., or any directly or indirectly held subsidiary, will not be held liable with regards to third parties for any inaccurate data on which the Index is based, fault, error or omission concerning the calculation or dissemination of the Index, or pertaining to its use within the framework of this issue or of this offer. Lyxor CAC MID 60 (DR) UCITS ETF is not, in any way whatsoever, sponsored, supported, promoted or marketed by Euronext or its subsidiaries (hereinafter "Euronext") (collectively referred to as the "Licensors").

The Licensors assume no obligation and provide no warranty, expressed or implied, in respect of the results that may be obtained from using the CAC MID 60 index (hereinafter the "Index") and/or the level this Index may reach at any given time or date, or of any other type. The Index is calculated by or in the name of Euronext.

The Licensors disclaim all liability (whether due to negligence or any other reason) for any error that may adversely affect the Index with respect to anyone whomsoever and will not be obliged to inform anyone of such an error.

Important information

This document is of a commercial nature and not of a regulatory nature.

It is each investor's responsibility to ascertain that it is authorised to subscribe, or invest into this product.

Prior to investing in the product, investors should seek independent financial, tax, accounting and legal advice.

Amundi CAC 40 Daily (2x) Leveraged UCITS ETF is an investment company with Variable Capital (SICAV) incorporated under Luxembourg Law, listed on the official list of Undertakings for Collective Investment, authorised under Part I of the Luxembourg Law of 17th December 2010 (the "2010 Law") on Undertakings for Collective Investment in accordance with provisions of the Directive 2009/65/EC (the "2009 Directive") and subject to the supervision of the Commission de Surveillance du Secteur Financier (CSSF). The product is a sub-fund of Amundi CAC 40 Daily (2x) Leveraged UCITS ETF and has been approved by the CSSF and has been notified to the AMF to be marketed in France.

Amundi Asset Management ("Amundi AM") recommend that investors read carefully the "risk factors" section of the product's prospectus and the "Risk and reward" section of the Key Investor Information Document (KIID). The prospectus in English and the KIID in French are available free of charge on wwww.amundietf.com or upon request to info@amundietf.com

The attention of investors is drawn to the fact that, the prospectus is only available in English.

Units of a specific UCITS ETF managed by an asset manager and purchased on the secondary market cannot usually be sold directly back to the asset manager itself. Investors must buy and sell units on a secondary market with the assistance of an intermediary (e.g. a stockbroker) and may incur fees for doing so. In addition, investors may pay more than the current net asset value when buying units and may receive less than the current net asset value when selling them.

Updated composition of the product's investment portfolio is available on www.amundietf.com. In addition, the indicative net asset value is published on the Reuters and Bloomberg pages of the product, and might also be mentioned on the websites of the stock exchanges where the product is listed.

There is no guarantee that the fund's objective will be met. The fund may not always be able to replicate exactly the performance of the index (or indices).

This product includes a risk of capital loss. The redemption value of this product may be less than the amount initially invested. In a worst case scenario, investors could sustain the loss of their entire investment.

The index referred to herein (the "Index") is not sponsored, approved or sold by Amundi Asset Management ("Amundi AM"). Amundi AM shall not assume any responsibility in this respect. The accuracy, completeness or relevance of the information which has been drawn from external sources is not guaranteed although it is drawn from sources reasonably believed to be reliable. Subject to any applicable law, Amundi AM shall not assume any liability in this respect. The market information displayed in this document is based on data at a given moment and may change from time to time.

THIS DOCUMENT DOES NOT CONSTITUTE AN OFFER FOR SALE OF SECURITIES IN THE UNITED STATES OF AMERICA. THE PRODUCT HEREIN DESCRIBED WILL NOT BEREGISTERED UNDER THE U.S. SECURITIES ACT OF 1933, AS AMENDED (THE "U.S. SECURITIES ACT") AND MAY NOT BE OFFERED OR SOLD IN THE UNITED STATES OF AMERICAWITHOUT BEING REGISTERED OR BEING EXEMPTED FROM REGISTRATION UNDER THE U.S. SECURITIES ACT.

This factsheet is issued by Amundi Asset Management, société anonyme à directoire et conseil de surveillance having its registered office at 91-93, boulevard Pasteur, 75015Paris (France), 419 223 375 RCS Nanterre, authorized and regulated by the Autorité des marchés financiers (AMF). Amundi AM is represented in the UK by Amundi Asset Management UK LLP, which isauthorized and regulated by Financial Conduct Authority in the UK.

This document is designed exclusively for institutional, professional, qualified or sophisticated investors and distributors. It is not meant for the general public or private clients of any jurisdiction or those qualified as 'US Persons'. Approved investors in regard to the European Union are those which are defined as "Professional" investors in Directive 2004/39/EC of 21 April 2004 "MiFID" or, as the case may be, as defined under each local legislation and, insofar as the offer in Switzerland is concerned, "qualified investors" as set forth in the federal Law on Collective Investments (LPCC), the Ordinance on collective investments of 22 November 2006 (OPCC) and the FINMA 08/8 Circular regarding the legislation on collective investments of 20 November 2008. This document shall not, under any circumstance, be sent within the European Union to non "Professional" investors as defined by the MFI or under each local legislation, or in Switzerland to those investors which are not defined as "qualified investors" in the applicable law and regulations.

