

FACTSHEET

Marketing
Communication

31/05/2025

EQUITY

Key Information (Source: Amundi)

Net Asset Value (NAV): 39.04 (USD) NAV and AUM as of: 30/05/2025 Assets Under Management (AUM): 448.22 (million USD)

ISIN code : LU2611731824
Replication type : Physical


Benchmark: 100% NYSE ARCA GOLD BUGS

Objective and Investment Policy

The objective of this Sub-Fund is to track the performance of the NYSE Arca Gold BUGS Index (the "Index"), and to minimize the tracking error between the net asset value of the sub-fund and the performance of the Index.

The Sub-Fund aims to achieve a level of tracking error of the Sub-Fund and its index that will not normally exceed 1%.

Risk Indicator (Source: Fund Admin)



Lower Risl

Higher Risk

The risk indicator assumes you keep the product for 5 years.

The summary risk indicator is a guide to the level of risk of this product compared to other products. It shows how likely it is that the product will lose money because of movement in the markets or because we are not able to pay you.

Returns (Source: Fund Admin) - Past performance does not predict future returns

Performances from 01/06/2015 to 30/05/2025 (Source: Fund Admin)



Risk indicators (Source: Fund Admin)

	1 year 3 years	Inception to date *
Portfolio volatility	38.46% 35.42%	36.49%
Benchmark volatility	38.46% 35.43%	36.49%
Ex-post Tracking Error	0.03% 0.05%	0.25%
Sharpe ratio	1.00 0.31	-0.07

* Volatility is a statistical indicator that measures an asset's variations around its average value. For example, market variations of +/- 1.5% per day correspond to a volatility of 25% per year. The higher the volatility, the higher the risk. The Tracking Error indicator measures the performance's difference between the fund and the benchmark

Cumulative returns* (Source: Fund Admin)

Since	YTD 31/12/2024	1 month 30/04/2025	3 months 28/02/2025	1 year 31/05/2024	3 years 31/05/2022	5 years 29/05/2020	Since 11/05/2010
Portfolio	44.86%	1.50%	27.71%	43.29%	60.03%	51.37%	-15.58%
Benchmark	45.26%	1.55%	27.94%	44.24%	63.06%	55.22%	-12.80%
Spread	-0.40%	-0.05%	-0.22%	-0.94%	-3.03%	-3.85%	-2.78%

Calendar year performance* (Source: Fund Admin)

	2024	2023	2022	2021	2020
Portfolio	13.79%	6.80%	-9.94%	-	-
Benchmark	14.57%	7.38%	-9.35%	-	-
Spread	-0.78%	-0.58%	-0.59%	-	-

^{*} Source: Amundi. The above cover complete periods of 12 months for each calendar year. Past performance is no predictor of current and future results and does not guarantee future yield. Any losses or gains do not take into consideration any costs, commissions and fees incurred by the investor in the issue and buyout of the shares (e.g. taxes, brokerage fees or other commissions deducted by the financial intermediary). If performance is calculated in a currency other than the euro, any losses or gains generated can thereby be affected by exchange rate fluctuations (both upward and downward). The discrepancy accounts for the performance difference between the portfolio and the index.











Index Data (Source : Amundi)

Description of the Index

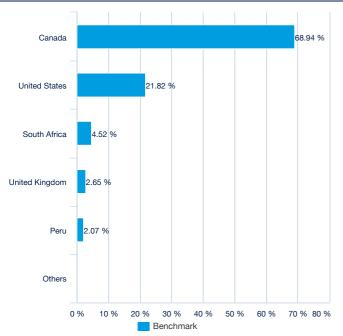
The Index is composed of companies involved in gold mining. The Index reflects short-term gold price movements by including companies which protect their gold production for a period of no more than 1.5 years. Only the share prices of companies contained in the Index are taken into account in the Index calculation.

Information (Source: Amundi)

Asset class : Equity Exposure : International

Holdings: 29

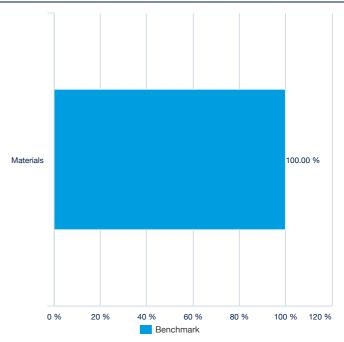
Geographical breakdown (Source: Amundi)



Top 10 benchmark holdings (source : Amundi)

	% of assets (Index)
NEWMONT CORP	14.75%
AGNICO EAG MINES-USD	14.67%
WHEATON PRECIOUS METALS CORP	10.15%
PERPETUA RESOURCES CORP USD	2.89%
NEW GOLD INC	2.71%
SANDSTORM GOLD LTD (US)	2.70%
COEUR MINING INC	2.67%
ANGLOGOLD ASHANTI PLC NYSE	2.65%
OR ROYALTIES INC	2.59%
ELDORADO GOLD CORP (USD)	2.58%
Total	58.36%

Benchmark Sector breakdown (source : Amundi)







EQUITY

Principal characteristics (Source: Amundi)

Fund structure	SICAV under Luxembourg law
UCITS compliant	UCITS
Management Company	Amundi Luxembourg SA
Administrator	CACEIS Bank, Luxembourg Branch
Custodian	CACEIS Bank, Luxembourg Branch
Independent auditor	PRICEWATERHOUSECOOPERS LUXEMBOURG
Share-class inception date	07/12/2023
Date of the first NAV	11/05/2010
Share-class reference currency	USD
Classification	-
Type of shares	Distribution
ISIN code	LU2611731824
Minimum investment to the secondary market	1 Share(s)
Frequency of NAV calculation	Daily
Management fees and other administrative or operating costs	0.65%
Fiscal year end	September

Listing data (source : Amundi)

Place	Hours	CCY	Mnemo	Bloomberg Ticker	Bloomberg iNAV	Reuters RIC	Reuters iNAV
Nyse Euronext Paris	-	EUR	GLDM	GLDM FP	CNAVHUI	GLDM.PA	CD91EURINAV=SOLA
Deutsche Börse	9:00 - 17:30	EUR	CD91	CD91 GY	CNAVHUI	CD91.DE	CD91EURINAV=SOLA
Six Swiss Exchange	9:00 - 17:30	USD	CBGOLD	CBGOLD SW	CBGOLDIV	CBGOLD.S	CBGOLDINAV=SOLA
Nyse Euronext Amsterdam	9:00 - 17:30	USD	GLDU	GLDU NA	CNAVHUI	GLDU.AS	CD91EURINAV=SOLA

Contact

ETF	Sal	es	contact
	Ou	CO	COIILLACE

France & Luxembourg +33 (0)1 76 32 65 76 Germany & Austria +49 (0) 800 111 1928 Italy +39 02 0065 2965 Switzerland (German) +41 44 588 99 36 Switzerland (French) +41 22 316 01 51 United Kingdom +44 (0) 20 7 074 9598 UNITED KINGDOM (Instit) +44 (0) 800 260 5644 +31 20 794 04 79 Netherlands +46 8 5348 2271 Nordic countries Hong Kong +65 64 39 93 50 +34 914 36 72 45 Spain

ETF Capital Markets contact

Téléphone +33 (0)1 76 32 19 93
Bloomberg IB Chat Capital Markets Amundi ETF
Capital Markets Amundi HK ETF

ETF Market Makers contact

BNP Paribas +33 (0)1 40 14 60 01 Kepler Cheuvreux +33 (0)1 53 65 35 25

Amundi contact

Amundi ETF 90 bd Pasteur CS 21564

75 730 Paris Cedex 15 - France **Hotline:** +33 (0)1 76 32 47 74 info-etf@amundi.com







Index Providers

Important information

This document is of an informative, non-contractual and simplified nature. The main characteristics of the funds are mentioned in the legal documentation available on the AMF website or on request made to the main offices of the management company. The legal documentation will be sent to you prior to subcribing to a fund. The duration of the Fund is unlimited. To invest means to assume risks: the values of PPCVM stocks and shares are subject to market fluctuations and investments made may vary both upwards and downwards. Therefore, POCVM subscribers may lose all or part of the capital initially invested. Any person interested in investing in an OPCVM should, preferably prior to subscription, to ensure this is in accordance with their pertaining legislation as well as the tax consequences of such an investment and have knowledge of the valid legal documents of each OPCVM. The source of the data contained in this document is Amundi, unless otherwise mentioned. The date of the data contained herein is that indicated in the MONTHLY REPORT, unless otherwise stated.

